TEMPEST

Tati</

Tacit Hush Projector Enclosures

Tempest is the world's leading manufacturer of large format indoor projector enclosures for noise attenuation in presentation suites, digital cinema, live theatre and concert venues – any noise-sensitive indoor space. Larger Tacit models are projector-specific for projectors above 20K lumens, and have been tested and approved for each of the projectors covered, up to 50,000 ANSI lumens.

New: Four full-featured Tacit models are now available for most projectors between 5-15,000 ANSI Lumens.

> Tacit uses a thermostatically controlled remote fan located in an adjacent space or insulated ceiling void to assure best-in-class noise attenuation. Tacit has a lightweight but extremely strong aluminum frame, with threaded holes top and bottom for easy installation.

Tacit offers excellent projector access, with full-length lockable side access doors, and a projector slide that may be ordered for right or left access on all landscape and portrait models.

Standard colors: White (RAL 9003 semi-gloss) or black. Other colors to order.

Tacit is equipped with Tempest's patented DEC4 Control, featuring a comprehensive display and remote monitoring options.

Portrait and Ultra-Short-Throw versions are available to special order.

Why so Quiet?

There are several parts to the puzzle:

- First, Tacit enclosures are airtight boxes with excellent seals, which do much of the work.
- Second, we line Tacit enclosures with two layers of high performance melamine sound insulation foam — rated incidentally to the highest fire safety standards.
- Third, we put the exhaust fan someplace else. As a rule of thumb, you need to blow through an enclosure about double the amount of air being handled by the projector itself.

Now Tempest Tacit enclosures monitor air temperature where it matters — right next to the projector air inlet. You can set a target air inlet temperature limit, and Tacit's variable speed remote fan will blow just hard enough to keep it there.

You told us that our user interface was great, but that it could be distracting or hard to reach on the outside. So now it's right where you need it, next to the projector. Tacit 56.310 Landscape with a Christie Crimson projector Tip: You can specify most Tacit models to slide left or right

That means forced cooling, and that means noise. The Tacit exhaust fan is located at the end of a duct (by others), which may be in an insulated ceiling space, an adjoining room or an outside wall.

The exhaust fan may also feed into the building air return, though we don't recommend feeding air to the enclosure inlets from the building air supply. It should be brought in at moderate temperature from a room or ceiling void.

This combination achieves excellent attenuation in the audience space, which is our sole aim.





Landscape

Air exhaust port

Tacit Hush Projector 6 Rigging points (M12-1.75 x 40mm stainless steel bolts supplied) Enclosures Ultra-strong lightweight aluminum frame Air inlet port with inlet filter (replace from inside) Tempered low-iron optical grade port glass for security and perfect imaging DEC4[™] User Interface, for customized setup and system monitoring. May be monitored remotely with optional comms card

Tacit 56.324 for Christie D4K40/ CP4325

Fully opening doors both sides with locking latches.

Tacit 56.320 for Panasonic PT-RZ31K, Shown here in Black



Portrait

Like all Tacit models, each Tacit portrait enclosure is customized for the intended projector, so we need to know the projector you're using when you order.

Not all projectors may be used in portrait mode check with your projector manufacturer before ordering.

Some projectors may be used in portrait mode but only in one orientation either base left or base right (picture here shows a Christie Crimson installed base left.

Tilt mechanism allows projector tilt adjustment (maximum tilt angle varies by projector).

Ultra Short Throw



Tacit Hush Projector Enclosures





Tacit UST enclosures allow you to paint the whole wall from just above or below. UST enclosures are wider than standard landscape enclosures, to allow for the extreme width of the projection beam without clipping. Tacit UST enclosures may be configured to mount above the image (projecting down) or below it (projecting up). Due to the wide variety of UST lens solutions on the market, Tacit UST enclosures are specially built for your project: Contact Tempest and talk to us about your next UST adventure!

Installation

Tacit Hush Projector Enclosures

TEMPEST



Tacit Remote Blower Kit

51.RFA.220 (Tacit 050-150)

51.RFA.270 (Tacit 210 and up)

Tacit's powerful remote blower must be located in an adjoining space to the Tacit enclosure, out of audience earshot. Connection to the the enclosure is via one 2-conductor power cable (48Vdc, 120W), and one twisted pair for speed control and status feedback — a CAT5 cable is fine. The cable may be pulled back to the enclosure through the exhaust duct if desired.

Mount the blower kit either in a convenient space in free air, or in the side of a building return HVAC duct.

Rigging Points

Each Tacit enclosure is supplied with four (Tacit 50-150) or six 12mm threaded holes in the top surface, for suspension of the enclosure using either M12-1.75 threaded rod or bolts (supplied).

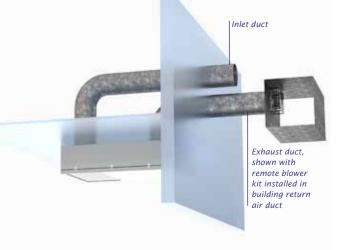
Tacit enclosures may be supplied with Unistrut rails fitted top or bottom for more flexible installation.

Ductwork (by others)

For best results, install 250mm (10") air ducts for air inlet and exhaust (200mm/8in for Tacit 050-150).

The exhaust duct should be as short as possible (maximum 10m/30ft), and with a minimum of sharp bends, to optimize airflow.

The inlet duct should ideally connect to an adjoining air-conditioned space, for best cooling and acoustic performance. DO NOT pull air from the building HVAC supply if it may be used for heating as well as air conditioning.



If it is impractical to bring inlet air from a remote location, use a length of padded flexible hose (250mm/10in ID) in an 'S' configuration to draw in air and muffle any noise escaping through the air inlet path.

In cases where additional ductwork is not feasible such as in historic buildings, consider Tempest's *Zen* standalone enclosures.

Tacit Fan Control

Tacit Hush Projector Enclosures

Fan Speed Control

Your Tacit enclosure uses a powerful variable-speed blower in a remote location to keep the projector at optimum operating temperature.

The remote blower will run at the minimum speed required to maintain the target projector inlet temperature, keeping fan noise to a minimum and enabling virtually infinite fan life. Tacit's temperature sensor is now located exactly where you need it — right by the projector's inlet vent, and user settings allow you to set a target inlet temperature to suit the needs of your particular projector.

Individual Fan Monitoring

G4 Tacit enclosures can also tell you how each fan in a whole installation is performing. DEC4 compares calculated and actual fan speed, and is able to alert you if one of the fans in a system needs attention.

Combined with JESE Agent remote monitoring service this means you could be receiving an email telling you it's time to check the fan on enclosure two!

System Monitoring



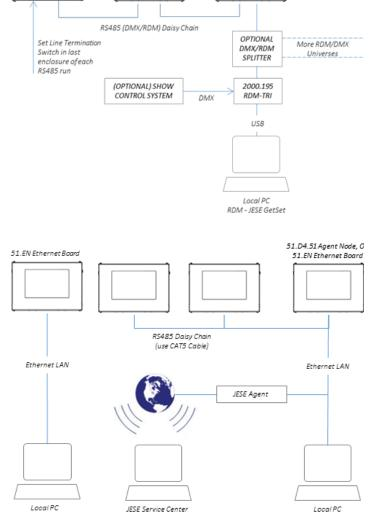
Daisy-chain a group of enclosures together with this RS485 board — one per enclosure, and monitor using a JESE RDM-TXI interface (Tempest part # 2000.195).

51.EN Ethernet Comms

Use this Ethernet adapter to connect one enclosure or a group of enclosures connected using RS485 to a PC, and monitor using Tempest TEMP protocol. Download the TEMP Developer Guide from www. tempest.biz/tech-support.

JESE Agent - Global Monitoring

Now, there's Agent, from Tempest partner JESE — monitor larger systems in the site control room, or worldwide, from our UK-based control center see more below...





Tacit Hush Projector Enclosures

With JESE's groundbreaking AGENT monitoring system, you can see exactly what's going on, in every one of those missioncritical enclosures.

And so can we...

We can log into your AGENT system from JESE's UK support center, and help you identify and fix problems — even upload new firmware to your enclosures if that's what you need.

${\rm Low}~{\rm Risk}-{\rm High}~{\rm Reward}$

For a very modest initial outlay, and an annual service fee, you can rest assured that your system will alert you to any potential or actual problems, and you will have access to system upgrades and real-time support, from experts who can see right into your system.


Low risk, very high reward.

Remote Access over Internet

JESE Agent—Global Monitoring

And there's more...

AGENT supports the published ANSI DMX and RDM standards, so it can be used to monitor any compliant products, seamlessly with your Tempest enclosures.





Tacit Ordering Guide

Model	Orientation	Dimensions	(lwh)	Weight	Projector Type/max size 1	Shipping Dimensions/Weight	
56.050.L	Landscape	29x28x14in	74x71x34cm	59lb/27kg	22x22.5x9in/56x57x23cm	36x36x24in/91x91x61cm	94b/43kg
56.050.P	Portrait	29x17x27in	74x43x69cm	64lb/29kg	(most @ 5-8k lumens)	36x36x24in/91x91x61cm	99lb/45kg
56.100.L	Landscape	34x30x15in	86x76x37cm	85lb/39kg	27x24.5x10in/69x62x-	36x36x24in/91x91x61cm	120lb/55kg
56.100.P	Portrait	34x17x29in	86x43x74cm	95lb/43kg	25cm (most 8-12k lumens)	36x36x24in/91x91x61cm	130lb/59kg
56.125.L	Landscape	34x34x15in	86x86x37cm	94lb/43kg	27x28.5x10in/69x72x-	36x42x24in/91x107x61cm	129b/59kg
56.125.P	Portrait	34x17x33in	86x43x47cm	104lb/47kg	25cm (wider 8-12k lumens)	36x42x24in/91x107x61cm	139lb/63kg
56.150.L	Landscape	42x32x17in	107x76x42cm	106lb/48kg	Barco F80, F90, Christie H/HS	55x42x35in/135x107x89cm	242lb/110kg
56.150.P	Portrait	42x19x31in	107x48x79cm	118lb/65kg	Series, DPI M-Vision 930, Épson L-1700, Panasonic PT-RS11, RZ12, RQ13	55x32x43in/135x81x109cm	233lb/106kg
56.210.L	Landscape	51x32x22in	130x81x56cm	177lb/80kg	Panasonic PT-DZ21K, PT-RZ12K,	60x42x35in/152x107x89cm	297lb/135kg
56.210.P	Portrait	51x25x34in	130x64x86cm	213lb/97kg	PT-RQ13 ,PT-RZ21K, Barco UDM, F90-W13, DPI Highlite 4K	60x35x47in/152x89x119cm	333b/151kg
56.250.L	Landscape	51x37x24in	130x94x61cm	223lb/101kg	Epson Pro L25000U	60x47x37in/152x119x94cm	363lb/165kg
56.250.P	Portrait	51x25x41in	139x64x104cm	257lb/117kg		60x35x54in/152x89x137cm	397lb/181kg
56.305.L	Landscape	51x34x24in	130x86x61cm	205lb/93kg	Panasonic PT-RQ35K, PT-	60x44x37in/152x112x94cm	345lb/157kg
56.305.P	Portrait	51x25x36in	130x64x91cm	226lb/103kg	RZ34K, Epson L20000	60x35x49in/152x89x124cm	366b/166kg
56.310.L	Landscape	59x34x25in	150x86x64cm	254lb/115kg	Christie Boxer, Crimson,	68x44x38in/173x112x97cm	387lb/176kg
56.310.P	Portrait	59x25x36in	150x64x91cm	261lb/119kg	Barco UDX	68x35x49in/173x89x124cm	4011b/182kg
56.320.L	Landscape	67x37x25in	170x94x65cm	305lb/139kg	Panasonic PT-RZ31K,	76x47x38in/193x119x97cm	455b/207kg
56.320.P	Portrait	67x25x38in	170x64x97cm	313lb/142kg	RQ32K,	76x38x51in/193x89x130cm	463lb/210kg
56.324.L	Landscape	58x37x34in	147x94x86cm	359lb/163kg	Christie CP4325, D4K40-	67x47x47in/170x119x119cm	529lb/240kg
56.324.P	Portrait	58x30x41in	147x76x104cm	351lb/160kg	RGB	67x40x54in/170x102x107cm	521b/237kg
56.400.L	Landscape	62x37x38in	157x94x97cm	440lb/200kg	Barco B-Series	71x48x51in/180x122x130cm	610lb/277kg
56.450.L	Landscape	71x37x38in	180x94x97cm	504lb/229kg	Christie D4K35, CP2220/30	80x48x51in/203x122x130cm	674lb/307kg
56.525.L	Landscape	67x37x29	170x97x74cm	354lb/161kg	Panasonic PT-DZ50K,	76x47x42in/193x119x107cm	534lb/243kg
56.525.P	Portrait	67x30x38	170x76x97cm	376lb/171kg	PT-RQ50K, DPI Insight Dual	76x40x51in/193x102x130cm	556lb/253kg

¹ For projectors not shown here, please contact factory — we will be happy to accomodate any projector type

Options

All Tacit Enclosures are built to order. Please consult factory for lead times.

All Tacit UST Enclosures are Custom or Semi-Custom. Please consult factory for details.

All sales are subject to Tempest Lighting, Inc. Standard Terms and Conditions, available for download at www.tempest.biz.

All Schedule B Export Code: 9405.99.0000

Custom Colors

The enclosures in this brochure are shown in our standard warm white semi-gloss or black. Any RAL color available to special order.

56.UR.xxx	Unistrut Rail Kit (Use the 3-digit enclosure model #, eg 56.UR.200 for Tacit 56.200)
51.IFL.11	Replacement Inlet Filter Tacit 56.1xx-3xx Models
51.IFL.13	Replacement Inlet Filter Tacit 56.400 and up
51.EN	Ethernet Board, for Tempest TEMP monitoring
51.D4.51	JESE Agent 1-port node board
51.JA.xxx	JESE Agent Monitoring System - consult factory
0000.CL	Custom Color — specify any RAL #, plus % gloss desired

CAD drawings and user manuals at www.tempest.biz



TEMPEST

Tacit Configurator

Please complete this form and email to us at info@tempest.biz

Name		Projector Power Outlet	(all types include 2)	x IEC 60320 C13 Aux Power):		
		IEC 60320 C19 20Am	р 🗆			
Company		IEC 60309 30/32Amp				
		Custom (specify)	🛛			
Email		UST Lens Configura	tion:			
Phone						
Projector type		90deg Up □	90deg Down	Periscopic A		
Tacit Model	56	C.				
Quantity		90deg Right 🛛	90deg Left	Periscopic B		
Destination Country						
Install Date			•			
Enclosure Type	Landscape 🗆 Portrait 🗆	Custom Requests:				
	Ultra Short Throw					
Projector Slide	Left (as shown here) 🗆 Right 🗆					
- J	Front (custom) \Box Back (custom) \Box					
Projector Mount	Landscape/UST: Feet Down Feet Up					
	Portrait: Feet Left Feet Right					
Unistrut Kit						
	Yes, Qty No 🗆					
Ethernet Bridge		Factory Use Only:				
	Yes, Qty No 🗆	SO Number				
Spare Inlet Filter	Yes, Qty No 🗆	Date				
Color	Standard, Warm White 🛛	Electrical	IEC 🗆 N	IEMA 🗆		
	Standard, Black 🗆			(e)		
	Custom, RAL #			-		
	Gloss Level *%	D Physical				
	* Gloss levels higher than 30% may show	User manuals,				
	up weld marks. Tempest advises against					
	high gloss finishes and accepts no liability in this event.		ind 3D CAD	Left slide		
m mis event.			vings at v.tempest.biz	Left slide		

Made in the USA ©Tempest Lighting, Inc., July, 2020 In the interest of continuous product improvement, specifications are subject to change without notice

Tempest Lighting, Inc., 11845 Wicks Street, Sun Valley, CA 91352, USA www.tempest.biz info@tempest.biz t: +1 818 787 8984 f: +1 818 252 7101